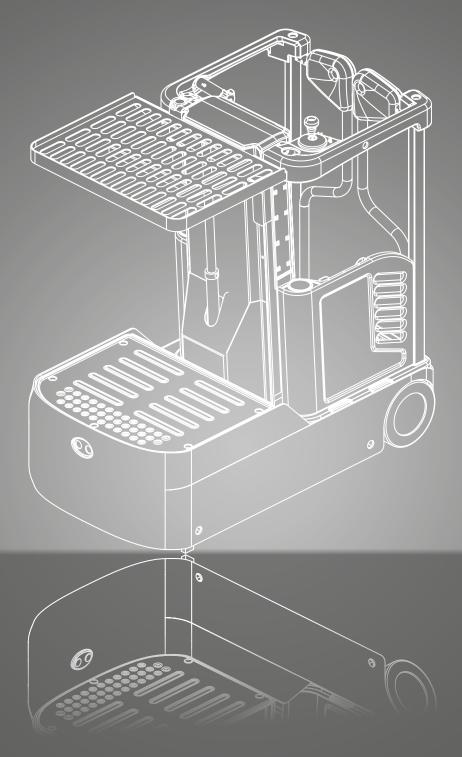


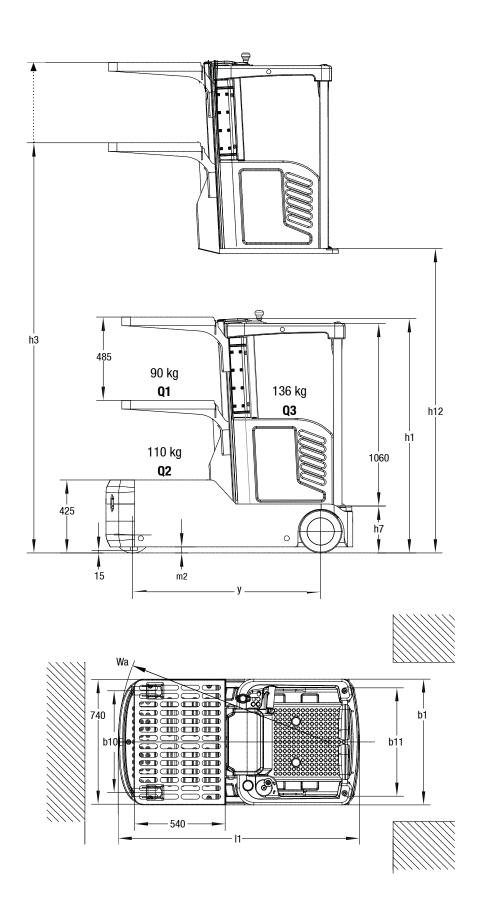
# COP1

Multifunctional order picker Platform height max.: 2.990 mm



# **DIMENSIONS**

# COP1



# **SPECIFICATIONS**

### Product Specification acc. to VDI 2198

	11	Manufacturer (Abbreviation)		CLARK
		Manufacturer's designation		COP1
		Drive		24V Electric
SU		Operator type		Order Picker
Specications		Rated capacity/rated load	0.1 (ka)	90
Decic	1.0	Tiatoa oapaony/fatoa load		110
S				136
	1.9	Wheelbase		1.095
Ħ		Service weight incl. battery (see 6.5)		800
Weight		Axle loading, unladen driving side/ loading side	. •	370 / 430
		Tyres type, driving wheels / loading wheels	9	Polyurethane / Rubber
. <u>s</u>		Tyre size, driving wheel (Diameter x Width)	mm	Ø 210 x 70
Tyres, Chassis		Tyre size, loading wheel (Diameter x Width)		Ø 250 x 100
S, Cl		Wheels, number front/rear (x = driven wheels)	mm	1 x 2 / 2
Tyre		Track width, front, driving side	b10 (mm)	545
		Track width, rear, loading side	, ,	640
		Height, mast lowered		1.365
		Lifting height of the upper loading platform, lowered		3.620
		Lifting height of the upper loading platform, lifted	. ,	4.105
	4.8	Standing height, driver's cab lowered		275
SI		Standing height, driver's cab extended		2.990
Isior	4.19	Overall length	I1 (mm)	1.440
Dimensions	4.21	Overall width		750
D	4.32	Ground clearance, centre of wheelbase	m2 (mm)	35
		Turning radius	Wa (mm)	1.260
	4.38	Picking height	(mm)	4.600
		Reach height	(mm)	5.000
	5.1	Travel speed, laden/ unladen (H: 0-500mm)	km/ h	6 / 6.5
		Travel speed, laden/ unladen (H: 500-1.000mm)	Q 2 (kg) Q 3 (kg) y (mm) kg kg kg mm mm b10 (mm) b11 (mm) h3 (mm) h7 (mm) h12 (mm) l1 (mm) wa (mm) (mm) wa (mm) km/ h km/ h km/ h km/ h km/ h km/ h km/ s m/ s m/ s m/ s % kW V/ Ah kg kWh/h	3/3
		Travel speed, laden/ unladen (H: 1.000-2.000mm)		2/2
ce		Travel speed, laden/ unladen (H: 2.000-3.000mm)	km/ h	1/1
Performance	5.2	Lifting speed, laden/ unladen (Q3)	Q 2 (kg) Q 3 (kg) y (mm) kg kg mm mm b10 (mm) b11 (mm) h3 (mm) h7 (mm) h12 (mm) l1 (mm) wa (mm) (mm) wa (mm) km/ h km/ h km/ h km/ h km/ s m/ s m/ s m/ s kW kW V/ Ah kg	0.213 / 0.225
forr		Lifting speed, laden/ unladen (Q1)		0.023 / 0.028
Pel	5.3	Lowering speed, laden/ unladen (Q3)	m/s	0.230 / 0.233
		Lowering speed, laden/ unladen (Q1)		0.030 / 0.029
		Max. gradeability, laden/ unladen	%	5/5
				Electronic
S		Drive motor rating S2 60 min		0.65
Electrics		Max. gradeability, laden/ unladen % Service brake type Drive motor rating S2 60 min kW Lift motor rating at S3 15% kW	2.2	
Elec		Battery voltage/ nominal K5		24V / 120 Ah
		Battery weight		35
ن		Type of drive unit	kWh/h	DC
Misc.		Steering type		Electronic
	10.7	Sound pressure level at the driver's seat acc. to EN 12053	dB(A)	74

<sup>\*1)</sup> At friction coeficient  $\mu$ =0.6 with 1.6 km/h

All values shown are for standard lift truck with standard equipment. If the truck is supplied with options, values may change. All values given may vary +5% and -10% due the motor and system tolerances and represent nominal values obtained under typical operating conditions. Specifications for Non-emission limited truck.

# **EQUIPMENT EXTRAS**

		COP1
	Drive motor with 0,65 kW	•
	Lifting motor with 2,2 kW	•
General	Height-adjustable shelf, with longitudinal slits for good downward visibility	•
	Integrated LED light in the front vehicle frame	•
	Emergency shutdown and hydraulic emergency lowering	•
	Reach height of up to 5 m	•
Dimensions	Overall length (I1): 1.440 mm	•
Dillielisions	Overall width(b1): 750 mm	•
	Turning radius (WA): 1.260 mm	•
	Electrically monitored safety frame	•
	Optical hand sensor	•
Safety	Dead man's switch in the footwell	•
	Safety sensor under the working platform	•
	Second optical hand sensor	•
Ontions	Acoustic warning signal during operation	х
Options	LED safety light under the driver's cab (lowering signal)	х
Pottony	Maintenance-free AGM block battery (24 V / 120 Ah)	•
Battery	Lithium-ion battery (24 V / 120 Ah)	х
Charger	Internal charger (24 V / 15 Ah) for block battery	•
Charger	Internal charger (24 V / 30 Ah) for lithium-ion battery	х

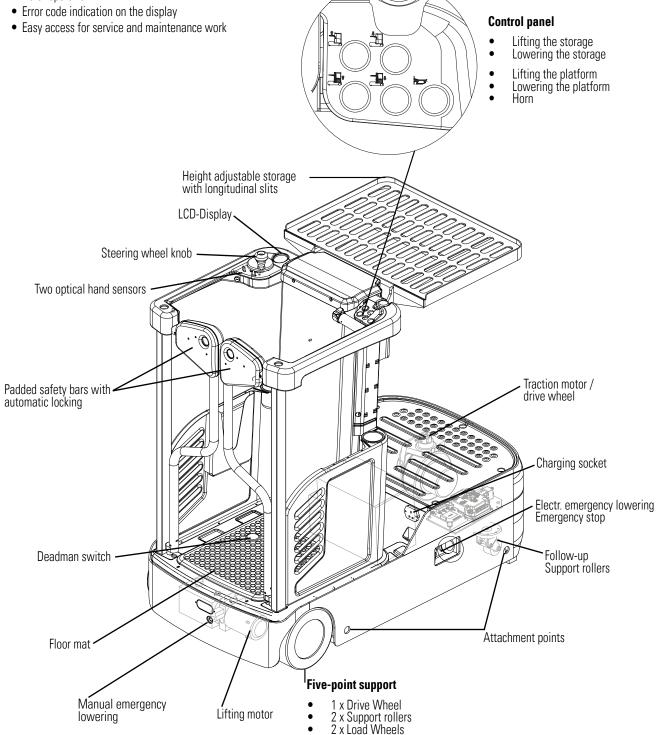
 $<sup>\</sup>bullet$  = Standard equipment, x = Option

# FEATURES & ADVANTAGES

# COP<sub>1</sub>

#### **Performance & Safety**

- Powerful acceleration
- Sensitive lifting and lowering
- Intuitive and precise steering
- Battery Discharge Indicator
- Quiet operation



## PRODUCT DESCRIPTION



COP1 is not only extremely efficient for picking goods, but also performs well-thanks to the liftable work platform and excellent stability- as a Rolling ladder or working platform. In comparison to a conventional ladder COP1 not only eliminates the time-consuming up-and-down movements, it also reduces the accident-risk.

#### **Application**

Regardless of whether for order picking or for repair, maintenance or cleaning work, the CLARK COP1 is the perfect assistant that convinces with its predictable and safe operation in each of these activities. The special advantage of this multi-talent: You can drive and lift the truck in one simultaneous movement. This saves time and ensures high productivity. The COP1 is therefore not only the ideal assistant in wholesale and retail, distribution, the food and beverage industry, but also perfect for application in offices, hotels, museums, hospitals or in trade fair construction. For applications in buildings and on flat floors, the truck can be used safely and efficiently to fill shelves, take inventories, decorate rooms, attach signs, change lamps or carry out cleaning and repair work and much more.

#### Motor, drive and control

The multi-functional order picker has both a drive motor with 0.65 kW and a lifting motor with 2.2 kW. The truck is equipped as standard with a maintenance-free AGM 24-volt battery (120 Ah), which provides enough energy for a working day. The battery can be charged at any 230-volt socket via an integrated charger. The charging cable is integrated into the vehicle. If the application requires higher availability, the COP1 can be equipped with a 120 Ah lithium-ion battery (optional). In this case, shortstops can be used for intermediate charging without any problems. With both battery types charging rooms and ventilation systems are needed, as no gases are formed during the charging process.

#### Driver's cab

The height-adjustable tray of the COP1 has a load capacity of 90 kg. The lower tray can carry a load of another 110 kg. The operator can raise the working platform to a lifting height of up to 2,990 mm and reaches a reach height of up to 5 m. The travel speed of up to 6 km is adapted to the lifting height. Easy-grip switches allow safe and productive working when traveling in diagonal direction. The maneuverability of the machine is also worth mentioning. The COP1 turns on the spot. With a total width of only 750 mm and a turning radius of only 1,260 mm, the truck can be used in narrow aisles or confined spaces even narrow doors up to 80 cm are no problem.

#### Safety

The standard safety features are another highlight. These range from electrically monitored safety bars, two optical hand sensors, two dead man's switches in the footwell and a safety sensor under the working platform to prevent injuries when lowering the platform. The flexible storage helper can only be started when the operator is standing on the work platform and the safety bars are closed. When the work platform is raised, the safety bars lock automatically. Safety sensors underneath the operator platform deactivate the driving, lowering and lifting functions when pressure is on the cover below the work platform. The optical hand sensors ensure that the operator has both hands on the controls during travel and lift operations and that they remain within the truck contour as the truck moves. The dead man's switches ensure that the operator must stand firmly on the platform. As soon as the dead man's switch has no contact, the driving, lowering and lifting functions are automatically deactivated.

#### Other standard equipment

The ergonomic steering knob ensures a predictable and precise operation of the unit. Small parts can be safely stowed away in the standard storage compartments. Two cup holders and a storage compartment for documents make everyday work easier for the operator. For working in poorly lit working areas or as a warning for oncoming traffic, the vehicle has an integrated LED light in the front vehicle frame. And last but not least, CLARK rounds off the safety features on the COP1 with the externally operated emergency stop and hydraulic emergency lowering. During the development of the COP1, great importance was attached to a solid construction. The robust steel frame not only protects the vehicle from damage, but also ensures stable driving and a firm stand thanks to the five-point support, which is ensured by a combination of drive wheel, two support rollers and two load edges. The mast is also designed to be extremely solid. This is particularly useful when the mast is extended. The height-adjustable shelf is equipped with longitudinal slots so that the operator always has a good view downwards. A high level of comfort within the working platform is ensured by the padded door bars, which also serve as backrest, and a front support that is also padded.

#### **Additional equipment**

The COP1 can be individually adapted to the application. Not only the driving behavior, but also the braking, acceleration and countercurrent braking can be adjusted to the respective situation. The vehicle tray is height-adjustable and has an adjustment range of 485 mm so that goods of different sizes can be picked. To further increase safety, lowering signal is optionally available on request. In the event of a malfunction, the COP1 has on-board diagnostics with error codes so that the service technician can quickly correct small malfunctions.

Your CLARK specialist dealer will be happy to help you select the appropriate equipment.

**CLARK Europe GmbH** 

Dr.-Alfred-Herrhausen-Allee 33 47228 Duisburg/Germany Tel.: +49 (0)2065 499 13-0 Fax: +49 (0)2065 499 13-290 E-Mail: Info-europe@clarkmheu.com

www.clarkmheu.com

Dealer: